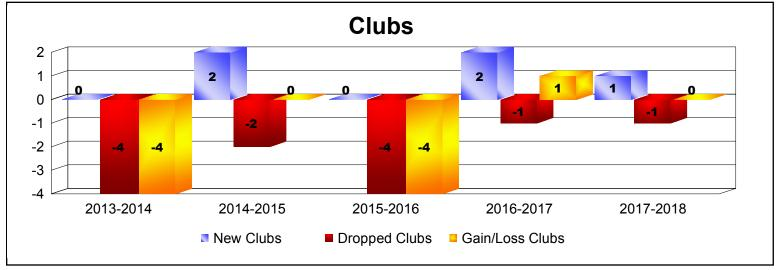
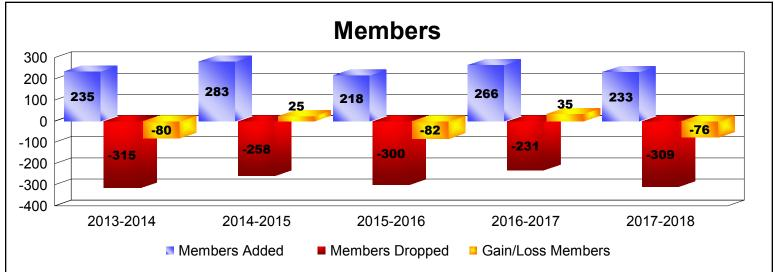
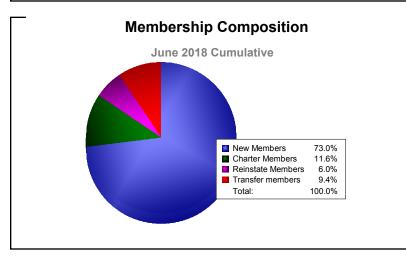
District 35 O

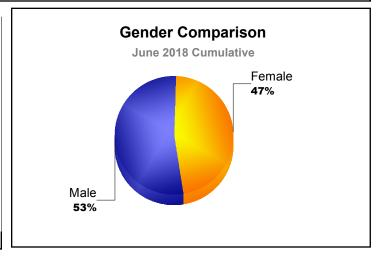
As of June 2018 Cumulative

Year	New Clubs	Dropped Clubs	Gain/ Loss Clubs	New Members	Charter Members	Reinstate Members	Transfer Members	Total Member Added	Total Members Dropped	Gain/ Loss Members
2013-2014	0	-4	-4	181	7	19	28	235	-315	-80
2014-2015	2	-2	0	178	52	16	37	283	-258	25
2015-2016	0	-4	-4	143	29	15	31	218	-300	-82
2016-2017	2	-1	1	185	49	5	27	266	-231	35
2017-2018	1	-1	0	170	27	14	22	233	-309	-76
Average	1	-2	-1	171	33	14	29	247	-283	-36









MBR0065 Page 1 of 1 8/27/2018 9:24:36AM